JDE Peets

FABIEN SIMON

CHIEF EXECUTIVE OFFICER

TRANSFORMING FOR SUSTAINED VALUE CREATION

IMPORTANT INFORMATION

Presentation

The condensed consolidated unaudited financial statements of JDE Peet's N.V. (the "Company") and its consolidated subsidiaries (the "Group") are prepared in accordance with International Financial Reporting Standards as adopted by the European Union ("IFRS"). In preparing the financial information in these materials, except as otherwise described, the same accounting principles are applied as in the consolidated financial statements of the Group as of, and for, the year ended 31 December 2021 and the related notes thereto. All figures in these materials are unaudited. In preparing the financial information included in these materials, most numerical figures are presented in millions of euro. Certain figures in these materials, including financial data, have been rounded. In tables, negative amounts are shown in parentheses. Otherwise, negative amounts are shown by "-" or "negative" before the amount.

Non-IFRS Measures

These materials contain non-IFRS financial measures (the "Non-IFRS Measures"), which are not liquidity or performance measures under IFRS. These Non-IFRS Measures are presented in addition to the figures that are prepared in accordance with IFRS. The Group's use of Non-IFRS Measures may vary significantly from the use of other companies in its industry. The measures used should not be considered as an alternative to profit (loss), revenue or any other performance measure derived in accordance with IFRS or to net cash provided by operating activities as a measure of liquidity. For further information on Non-IFRS Measures, see the definitions in the press release and adjusted EBIT as described in segment information in the condensed consolidated unaudited financial statements.

Forward-looking Statements

These materials contain forward-looking statements as defined in the United States Private Securities Litigation Reform Act of 1995 concerning the financial condition, results of operations and businesses of the Group. These forward-looking statements and other statements contained in these materials regarding matters that are not historical facts involve predictions. No assurance can be given that such future results will be achieved. Actual events or results may differ materially as a result of risks and uncertainties facing the Group. Such risks and uncertainties could cause actual results to vary materially from the future results indicated, expressed or implied in such forward-looking statements. There are a number of factors that could affect the Group's future operations and could cause those results to differ materially from those expressed in the forward-looking statements including (without limitation): (a) competitive pressures and changes in consumer trends and preferences as well as consumer perceptions of its brands; (b) fluctuations in the cost of green coffee, including premium Arabica coffee beans, tea or other commodities, and its ability to secure an adequate supply of quality or sustainable coffee and tea; (c) global and regional economic and financial conditions, as well as political and business conditions or other developments; (d) interruption in the Group's manufacturing and distribution facilities; (e) its ability to successfully innovate, develop and launch new products and product extensions and on effectively marketing its existing products; (f) actual or alleged non-compliance with applicable laws or regulations and any legal claims or government investigations in respect of the Group's businesses; (g) difficulties associated with successfully completing acquisitions and integrating acquired businesses; (h) the loss of senior management and other key personnel; and (i) changes in applicable environmental laws or regulations. The forwardlooking statements contained in these materials speak only as of the date of these materials. The Group is not under any obligation to (and expressly disclaim any such obligation to) revise or update any forward-looking statements to reflect events or circumstances after the date of these materials or to reflect the occurrence of unanticipated events. The Group cannot give any assurance that forward-looking statements will prove correct, and investors are cautioned not to place undue reliance on any forward-looking statements. Further details of potential risks and uncertainties affecting the Group are described in the Company's public filings with the Netherlands Authority for the Financial Markets (Stichting Autoriteit Financiële Markten) and other disclosures.

Market and Industry Data

All references to industry forecasts, industry statistics, market data and market share in these materials comprise estimates compiled by analysts, competitors, industry professionals and organisations, of publicly available information or of the Group's own assessment of its markets and sales. Rankings are based on revenue, unless otherwise stated.

AGENDA

Introduction	Robin Jansen		
Transforming for sustained value creation	Fabien Simon		
It's amazing what can happen over a cup of coffee	Fiona Hughes		
Q&A F	abien Simon & Fiona Hughes		
Break			
Growing on Common Grounds to create a better fu	ture Laurent Sagarra		
Q&A	Laurent Sagarra		
Lunch			
Disciplined capital allocation and strengthening			
the capital structure	Scott Gray		
Navigating 2022 with no compromise on fundamer	Itals Fabien Simon		
Break			
Q&A	Fabien Simon & Scott Gray		



TRANSFORMING FOR SUSTAINED VALUE CREATION



Coffee and Tea is a great category, consistently growing, resilient and healthy



With more than **250 years heritage** in coffee, **JDE Peet's is a strong #2 and recognised global player**



Over the last 2 turbulent years, we have acted as a true category leader



We have turned our growth commitments into actions

0	D

We are entering the new wave of coffee with strength, delivering shareholder return & societal value



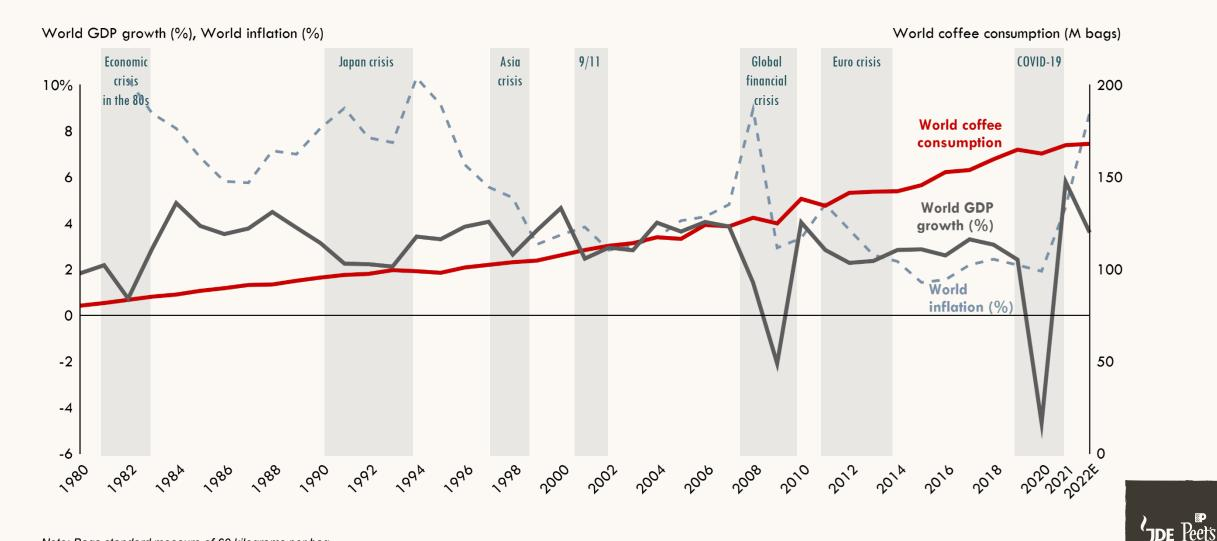
WE ARE A GLOBAL LEADER IN A GREAT CATEGORY

Peets

MAJOR DICKASON BLEND

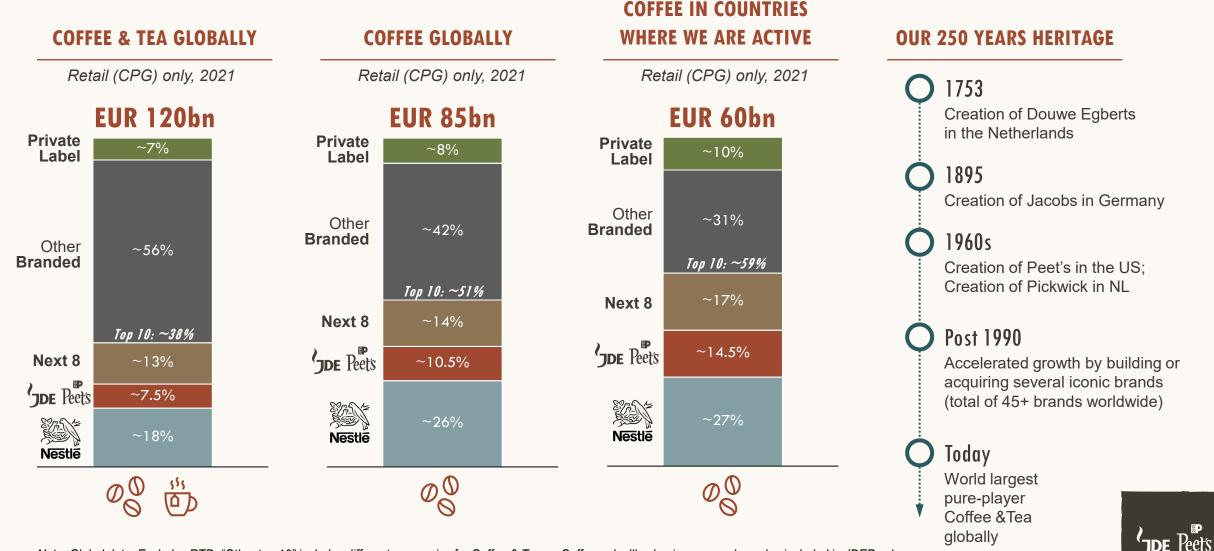


GLOBAL COFFEE MARKET GROWS CONTINUOUSLY OVER THE LONG-TERM REGARDLESS OF MACRO-ECONOMIC CYCLES



Note: Bags standard measure of 60 kilograms per bag Source: USDA, World Bank, Neumann Group, International Monetary Fund, Euromonitor

WITH MORE THAN 250 YEARS HERITAGE IN COFFEE, JDE PEET'S IS A RECOGNISED GLOBAL LEADER



Note: Global data; Excludes RTD; "Other top 10" includes different companies for Coffee & Tea vs Coffee only; Illy aluminum capsules sales included in JDEP values Source: Euromonitor

2 YEARS AGO, WE INTRODUCED OUR UPDATED STRATEGY TO INCREASE BOTH OUR BUSINESS PERFORMANCE AND THE POSITIVE IMPACT ON OUR ECOSYSTEM

WE UNLEASH THE POSSIBILITIES OF COFFEE & TEA, TO CREATE A BETTER FUTURE

SERVE MORE CUPS



Penetration



Premiumisation



Globalisation

MASTER EXECUTION

☆☆ Quality



Efficiency



Operational leverage

GROW TOGETHER



Talent Diversity, Equity & Inclusion

ESG



Partner of Choice



WE ARE INCREASINGLY GLOBALISING, AND WINNING IN THE MARKETS WHERE WE ARE STILL UNDER-REPRESENTED

INCREASINGLY GLOBALISING ...

... AND CHALLENGING EXISTING POSITIONS

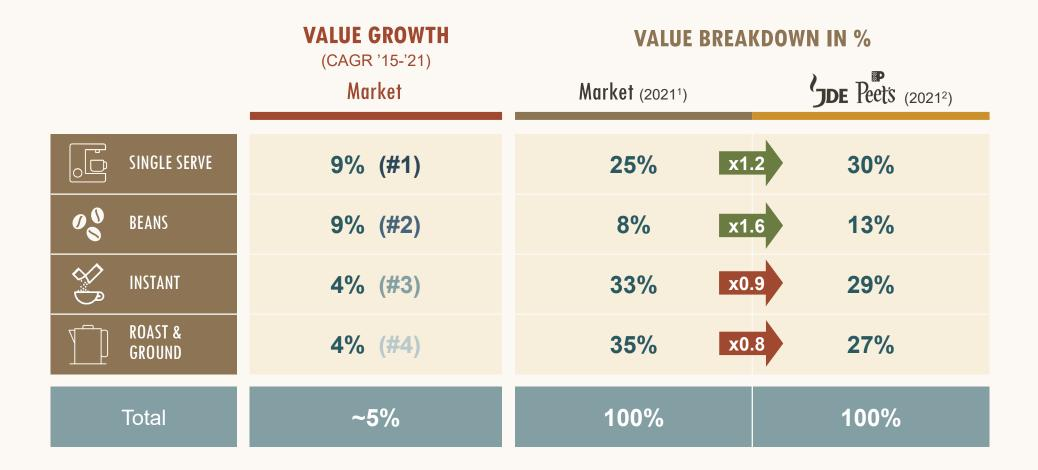


Note: (1) Latin America, Eastern Europe, Middle East and Africa; (2) LARMEA & APAC excl. ANZ (only accounting for markets where JDEP is active); (3) Latest market shares available data YTD data ending November / 'premium Bags' includes R&G and beans / 'Single serve' includes Kcup and Nespresso original compatible aluminum capsules Source: Nielsen IQ, JDEP internal financials

9

IDE Peets

WE ARE OVER-INDEXED TO THE FASTEST GROWING CATEGORIES

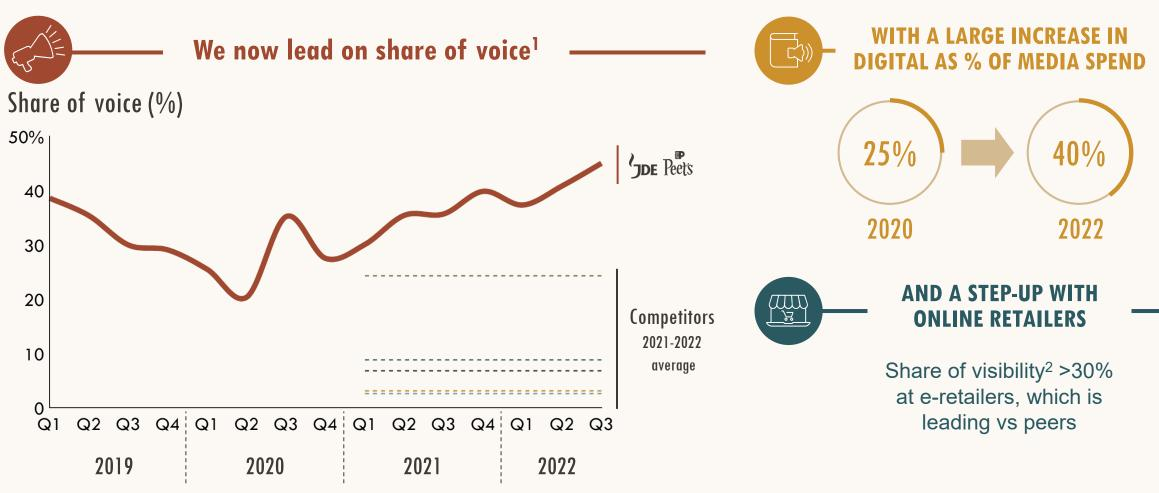


DE Peets



OVER THE LAST 2 TURBULENT YEARS, WE HAVE ACTED AS **A TRUE CATEGORY** LEADER

AS A LEADER, WE INVESTED IN OUR BRANDS ACROSS THE WORLD



Note: (1) Share of voice based on coffee consumables industry (all monitored channels ie TV, outdoor, cinema, radio etc) - a weighted average (by Nielsen total market sales value) of GRPs in available markets (25) in JDE footprint (i.e. Austria, Belgium, Bulgaria, Czech Republic, France, Germany, Greece, Hungary, Italy, Netherlands, Poland, Romania, Slovakia, Spain, United Kingdom, Belarus, Brazil, Kazakhstan, Morocco, Russia, South Africa, Australia, Malaysia, Singapore, Thailand). Excludes US (2) Share of visibility – average share of top 10 placements on Page 1 based on non-branded category searches on top e-tailer websites Source: HAVAS / Global Marketing Dashboard.

WE RECOMMITTED TO SINGLE-SERVE APPLIANCES, **ACCOMMODATING THE NEEDS OF EVERY CONSUMER**

SENSEO

Largest park in W-EU, most sustainable & affordable





New machine innovation (Senseo Maestro)



New country introductions

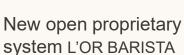
ESPRESSO

Biggest park globally, outside of the US



Leader in modern # trade

 \mathcal{C}





K-CUPS

RECYCLABLE A

Biggest park in the US

The leading growth brand with Peet's

DARK ROAST

BLEND

Peets

MAJOR DICKASON'S

TASSIMO

First multi-beverage drinks system introduced in Europe





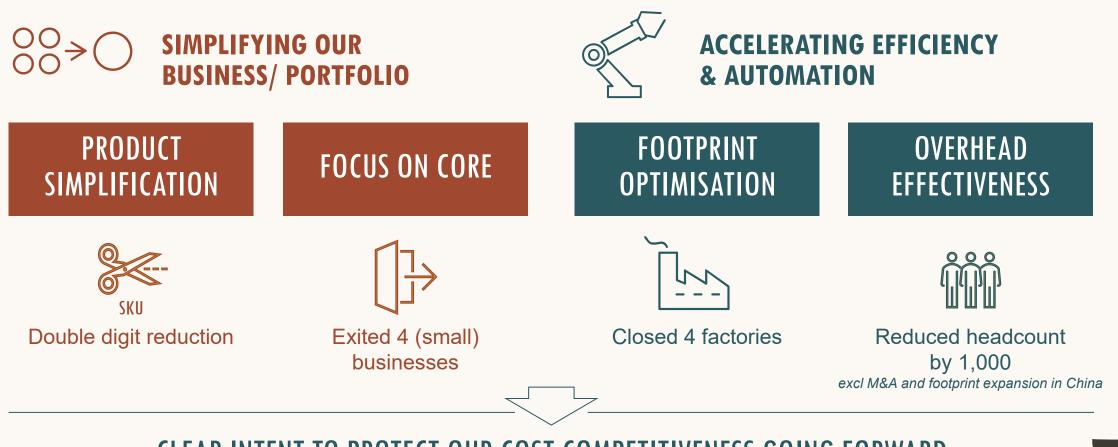
Proprietary technology "IntelliBrew"



Product & machine innovation



WE BOOSTED OUR COST COMPETITIVENESS, LIFTING OUR FREEDOM TO INVEST

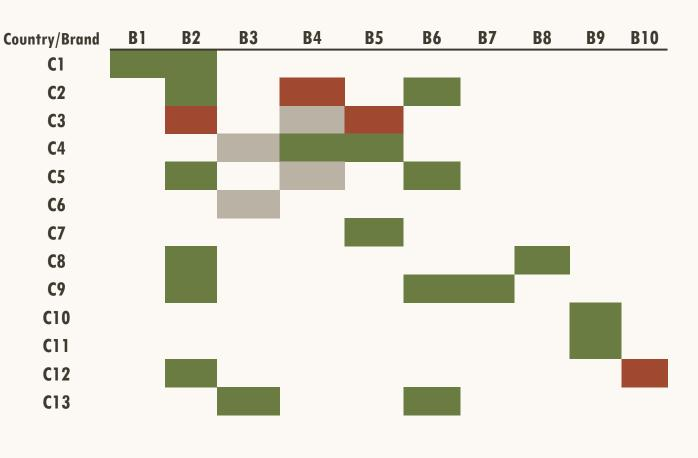


CLEAR INTENT TO PROTECT OUR COST COMPETITIVENESS GOING FORWARD



CONSEQUENTLY, OUR BRANDS HAVE STRENGTHENED ACROSS OUR MARKETS





⁻ Unaided awareness or brand consideration ppt difference, 2021 vs. 2022 -

Stable

Note: Aided awareness for Peet's US (available data) Source: JDEP Internal Data

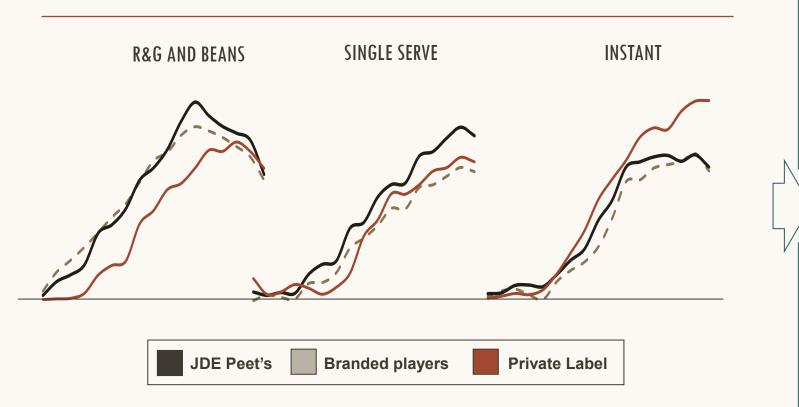
Decrease

Peets

Increase

THE INCREASED STRENGTH OF OUR BRANDS ALLOWED US TO LEAD ON PRICING FOR THE CATEGORY

LAST 18 MONTHS RETAIL SALES PRICE % EVOLUTION¹



RESPONSIBLE PRICING FOR CONSUMERS

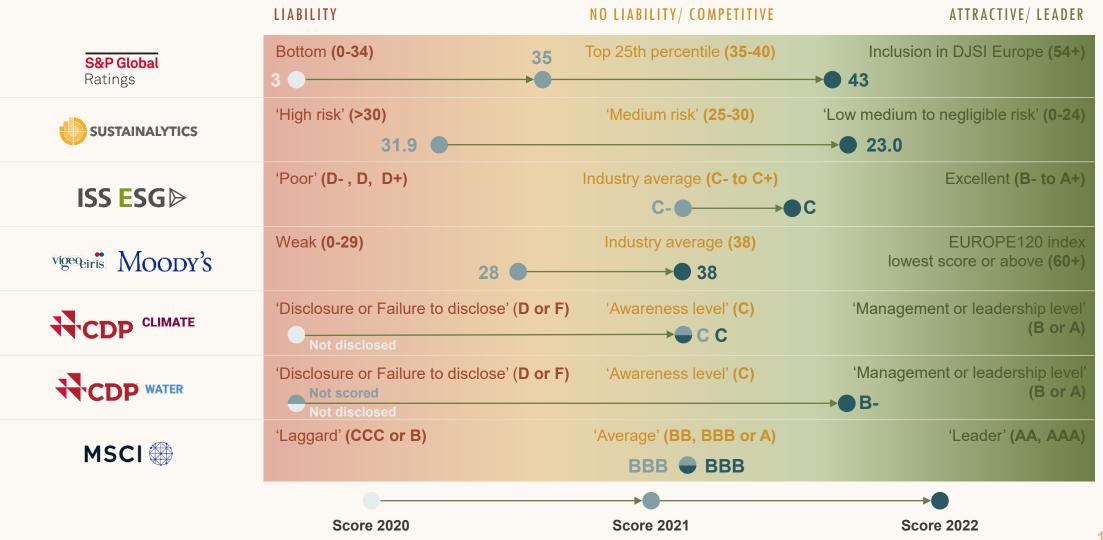
Estimated average annual consumer impact²

+€5/year

Note: (1) Retail Sales price increase %

Source Nielsen IQ (all JDEP markets, excl. US) / JDE Peet's analysis – From latest available data, ending November 2022 (2) Hypothetical value – based: on 500 cups per year at home x global average company in-home RSP per cup in 2021 x average company 2022 net price increase % JDE Peets

OVER THE LAST 2 YEARS, WE TRANSFORMED FROM A LAGGARD TO A LEADER ON ESG



JDE Peets



WE HAVE TURNED OUR GROWTH TRAJECTORY **COMMITMENTS INTO ACTIONS**





US: WINNING IN THE WORLD'S LARGEST MARKET WITH PEET'S

PEET'S TURNED INTO A WINNING BRAND IN THE US

EURIDN crossed in sales / largest country for JDE Peet's

∼20% increase in brand awareness and household penetration¹

Gaining market shares **CONSISTENTLY** in its segments

Source: Nielsen IQ, JDEP Internal Data (1) 2022 L52 weeks ending 11/26/22.versus 2019 (2) Nespresso original compatible aluminum capsules

OUTPERFORMING IN THE KEY SEGMENTS



Peet's outgrowing all other top 3 premium brands





Peet's growing at ~2x times market average, with ~25% more premium

Peet's and L'OR climbed to #3 & #4 on Amazon, the top channel





CHINA: FAST OMNI-CHANNEL EXPANSION IN ONE OF THE WORLD'S FASTEST GROWTH POOLS

CHINA IS AN ATTRACTIVE MARKET FOR JDE PEET'S

Accretive Sales and **Gross Profit**

	$\widehat{\mathbf{V}}$	
$\langle \rangle$	\$	$\not\leftarrow$

Still in investment phase, as we build stores & brands

Headroom to grow yearly cups¹ 50x smaller vs EU





Outgrowing other leading global players

Innovation for China



Premium positioning



AWAY-FROM-HOME, WE ARE ACCELERATING

Dec 2020

Dec 2022





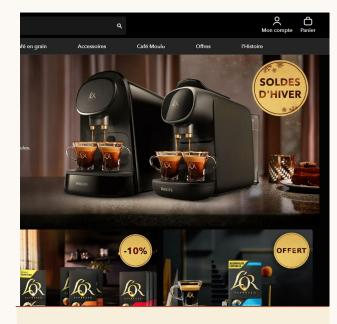
117 STORES

#1 best rated coffee chain (DianPing)



Note: (1) per capita Source: Euromonitor, JDEP Internal Data

WE HAVE ACCELERATED IN DIGITAL COMMERCE



% OF JDE PEET'S SALES¹



Source: JDEP Internal Data Note: (1) Includes all e.commerce channels (DTC, pure-players, market places, grocery online, awayfrom-home web shop and delivery)





IN-HOME ONLINE TODAY

(% of in-home sales)









In-housed DTC



Localised supply chain



Accelerated channel-specific innovation



Consumer-facing working media from 25% to 40% of total working media





WE ARE TURBOCHARGING L'OR BARISTA, THAT OUTPERFORMS OUR EXPECTATIONS

BARISTA BEATS EXPECTATIONS IN CORE ESPRESSO MARKETS, WHERE ALREADY PRESENT

NEW MARKETS LAUNCH

Barista appliance sales performance - 2022

Ratio of Barista appliances sold vs #2 fastest growing new competitor espresso system (1) 3 2.1x





(1) 2021 is Q4-20 to Q3-21, and 2022 is Q4-21 to Q3-22; Source: Pyxis, JDEP Internal Data

(2) GFK household panel dec.2022 (Spain, Belgium) – Nielsen consumer audit October 2022 (France) -Throughput of JDE Peet's nespresso compatible aluminum capsule brands in L'OR Barista system vs in other espresso appliances





WE BROADENED OUR ECO-SYSTEM, RESUMING PARTNERSHIPS AND M&A



New strategic partnerships





OOH partnership

\star PRET A MANGER \star

OOH partnership

Tim Hortons.

Aluminum Capsules¹





 $Special ty \ Coffee \ Professionals$

JULY 2021

Strengthened super premium presence in Australia



SEPTEMBER 2022 Targeted expansion in premium Tea





DIVE INTO COFFEE 'IT'S AMAZING WHAT CAN HAPPEN OVER A CUP OF COFFEE'



Sustainability 'GROWING TOGETHER ON COMMON GROUND TO CREATE A BETTER FUTURE'



FINANCIALS 'DISCIPLINED CAPITAL ALLOCATION & STRENGTHENING THE CAPITAL STRUCTURE'



Preview our 2022 results & long-term 'NAVIGATING 2022 WITH NO COMPROMISE ON FUNDAMENTALS'

JDE Peets

A COFFEE & TEA FOR EVERY CUP

